Welcome! Texas Instruments New Product Update

- This webinar will be recorded and available at <u>www.ti.com/npu</u>
- Phone lines are muted
- Please post questions in the chat or contact your TI sales contact or field applications engineer



TMAG5115: LOW JITTER & FAST HALL-EFFECT LATCH

New Product Update

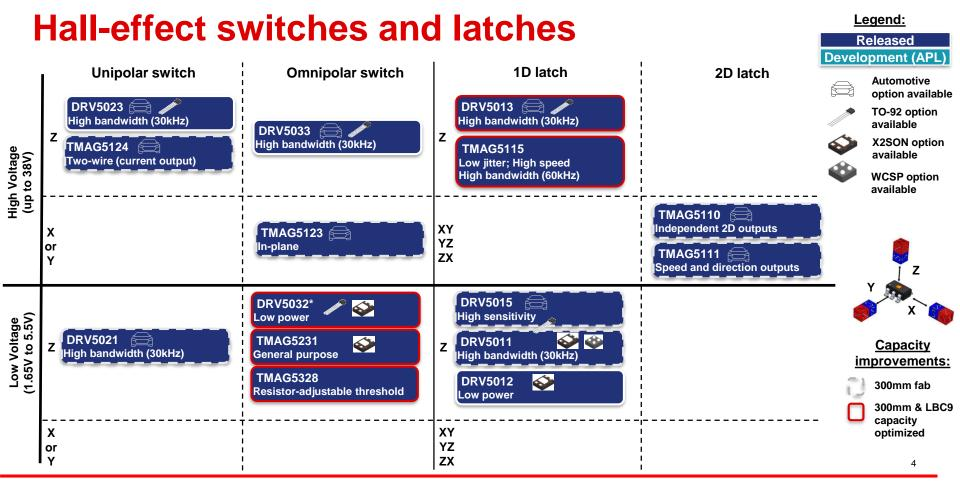
Manny Soltero - Position Sensing PME



- Hall-effect portfolio
- <u>TMAG5115 product overview</u>
- System-level benefits

Please feel free to "chat" Isaac Lara, Apps Engineer, who is available to answer any questions you have throughout this presentation.

3





TMAG5115: High-speed Hall-effect latch sensor

Features

- Fast 5µs jitter and propagation delay
- Magnetic sensitivity perpendicular to surface of the package
- Four magnetic sensitivity threshold options
 - 1mT (typ B_{OP})
 - 3mT (typ B_{OP}) ← recently released!
 - 6mT (typ B_{OP})
 - 12mT (typ B_{OP})
- B_{OP,min} to B_{OP,max} spread of **2mT max**
- Wide operating supply voltage: 2.7 V to 26 V

Applications

Power tools

Brushless DC motor

- Flow control
- · Valves and Solenoid

Tools & resources



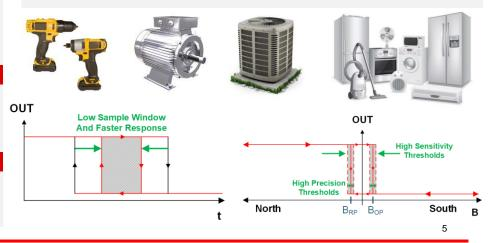
- TMAG5115EVM
- Application note coming soon

Fans

Appliances

Benefits

- · Low output delay allows for higher rotation speed
- Low jitter performance allows for more efficient apps
- Sensitivity options enable use with a wider range of magnets and distances
- · Higher magnetic precision allows flexible mechanical design
- Excellent power supply noise rejection allows for reliable behavior regardless of the system-level power supply performance



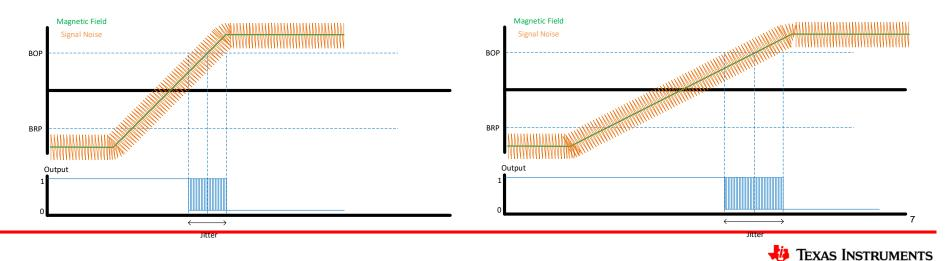
Jitter

- Jitter is caused mainly by signal chain noise internal to the IC.
- Jitter "rides" on top of the internally-generated signal which is produced from the magnetic field.
- Jitter causes the internal comparator to trip at an unpredictable time.
- Magnetic Field Signal Noise BOP VCC LDO OUT GND / Output contro BRP GND Output Signal Noise **Magnetic Field** \rightarrow 6 Jitter
- The uncertainty in output transition directly impacts the precision of the sensor.



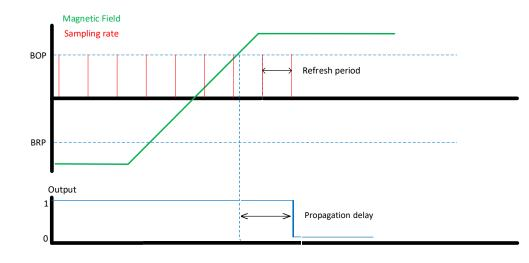
Slew rate impact on jitter

- While jitter is created within the signal chain, its spread is dependent on the slew rate (slope of the magnetic field).
- The lowest jitter will be manifested when the magnetic signal slew rate is infinite (i.e. a unit step or square input signal) and the worst-case jitter will be manifested when the magnetic signal is at its slowest at the B_{OP} or B_{RP} threshold.
- Most competitors provide jitter specs with a 1 kHz square field only.



Propagation delay and refresh period

- Propagation delay is defined as the time between the field crossing a B_{OP} or B_{RP} threshold and the time the output changes its state.
- The refresh period is determined strictly by the sampling rate of the IC.
- The propagation delay is also impacted by the refresh period.





Low jitter and fast propagation delay benefits

Jitter has an impact on system accuracy

- Low jitter \rightarrow higher precision \rightarrow higher system accuracy
- Applications: Incremental rotary encoding (direction and speed detection)

Output delay has an impact on motor RPM

- Fast propagation delay \rightarrow faster motor
- Looking at it another way...
- Slow propagation delay → limited signal bandwidth → higher latency between sensor and MCU → lower system RPM
- Applications: High-speed BLDCs motors



Getting started

You can start evaluating this device leveraging the following:

Content type	Content title	Link to content or more details
Product folder	TMAG5115	www.ti.com/product/tmag5115
Customer training series or webinar session	Designing BLDC Commutation Board Using Hall- Effect Sensors	Coming 1Q23
Technical blog content or white paper	Brushless DC Motor Commutation Using Hall- Effect Sensors	http://www.ti.com/lit/pdf/slvaeg3b
Technical Video	Specifications of Hall-effect latches for rotary encoding	https://training.ti.com/specifications-hall-effect- latches-rotary-encoding
Application Note	System impact of fast response (low-jitter and low-delay) Hall-effect latches	Coming 2Q23
Selection and design tools and models	TIMSS (Texas Instruments Magnetic Sensing Simulator)	Coming 1Q23
Development tool or evaluation kit	TMAG5115EVM	https://www.ti.com/tool/TMAG5115EVM



Visit <u>www.ti.com/npu</u>

For more information on the New Product Update series, calendar and archived recordings





© Copyright 2022 Texas Instruments Incorporated. All rights reserved.

This material is provided strictly "as-is," for informational purposes only, and without any warranty. Use of this material is subject to TI's **Terms of Use**, viewable at TI.com

IMPORTANT NOTICE AND DISCLAIMER

TI PROVIDES TECHNICAL AND RELIABILITY DATA (INCLUDING DATA SHEETS), DESIGN RESOURCES (INCLUDING REFERENCE DESIGNS), APPLICATION OR OTHER DESIGN ADVICE, WEB TOOLS, SAFETY INFORMATION, AND OTHER RESOURCES "AS IS" AND WITH ALL FAULTS, AND DISCLAIMS ALL WARRANTIES, EXPRESS AND IMPLIED, INCLUDING WITHOUT LIMITATION ANY IMPLIED WARRANTIES OF MERCHANTABILITY, FITNESS FOR A PARTICULAR PURPOSE OR NON-INFRINGEMENT OF THIRD PARTY INTELLECTUAL PROPERTY RIGHTS.

These resources are intended for skilled developers designing with TI products. You are solely responsible for (1) selecting the appropriate TI products for your application, (2) designing, validating and testing your application, and (3) ensuring your application meets applicable standards, and any other safety, security, regulatory or other requirements.

These resources are subject to change without notice. TI grants you permission to use these resources only for development of an application that uses the TI products described in the resource. Other reproduction and display of these resources is prohibited. No license is granted to any other TI intellectual property right or to any third party intellectual property right. TI disclaims responsibility for, and you will fully indemnify TI and its representatives against, any claims, damages, costs, losses, and liabilities arising out of your use of these resources.

TI's products are provided subject to TI's Terms of Sale or other applicable terms available either on ti.com or provided in conjunction with such TI products. TI's provision of these resources does not expand or otherwise alter TI's applicable warranties or warranty disclaimers for TI products.

TI objects to and rejects any additional or different terms you may have proposed.

Mailing Address: Texas Instruments, Post Office Box 655303, Dallas, Texas 75265 Copyright © 2023, Texas Instruments Incorporated