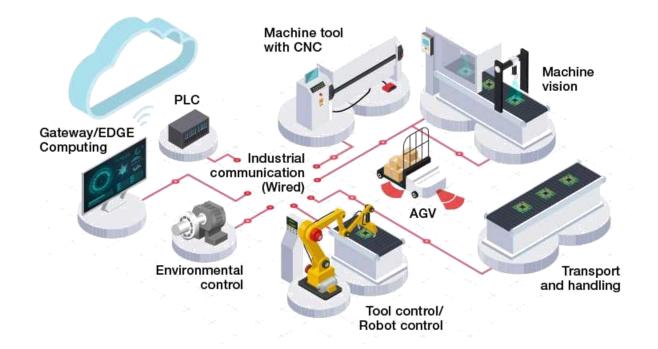
Designing Industrial Ethernet Systems for Industry 4.0

Genevieve Vansteeg, Industrial Ethernet Lead



What is Ethernet?



Ethernet is an **established**, **easy-to-use**, **robust**, **fast**, **price-competitive** communication protocol that enables easy connection to internet (industry 4.0), **scales** from factory floor to enterprise and beyond



Let's review traditional industrial communications

Field Bus	Longest Reach	Highest Rate		
PROFIBUS DP	9.6Kbps @ 1200m	12Mb/s @ 100m		
CANopen	10Kbps @ 5000m	1Mb/s @ 20m		
Modbus RTU	100Kbps @ 1200m	2Mb/s @ 50m		
CC-Link	156Kbps @ 1200m	10Mb/s @ 100m		
HART	1200 baud @ 1524m (24AWG) No enhanced rat			
PROFIBUS PA	31.25Kbps @ 1900m	No enhanced rate		
INTERBUS	500Kbps @ 400m	No enhanced rate		

Industrial systems require communication to be reliable, accurate and deterministic with a high data rate and long cable reach in factory and process automation environments.



Conventional versus industrial Ethernet

Conventional Ethernet

- Interoperable
- Cable reach 100m
- Data rate 10M/100M or higher



Conventional versus industrial Ethernet


Conventional Ethernet

- Interoperable
- Cable reach 100m
- Data rate 10M/100M or higher

Industrial Ethernet

- Interoperable
- Cable reach 100m
- Data rate 10M/100M or higher
- Robust & reliable
- Accurate
- Deterministic





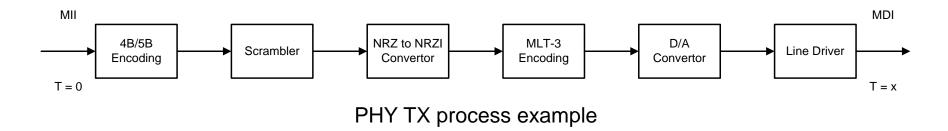


Why does low latency & determinism matter?

Longer latency and wider variation means that you have to build **more time** into your system, **reducing throughput** and ultimately impacting **\$**\$.



What is PHY latency?



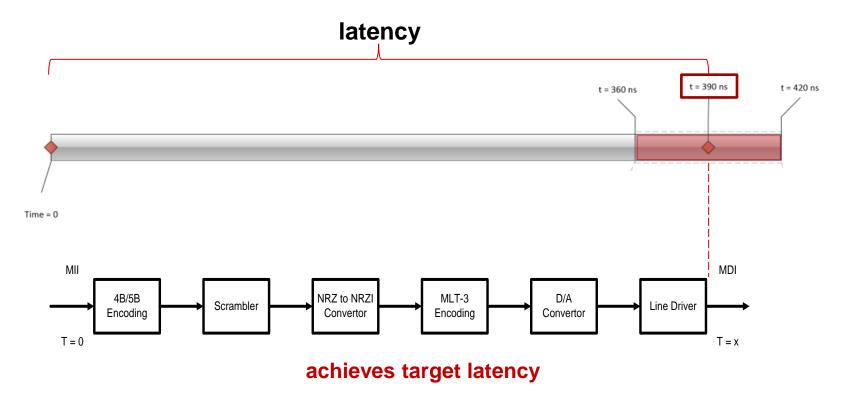
Device latency refers to the amount of time it takes for information to be processed by that device.



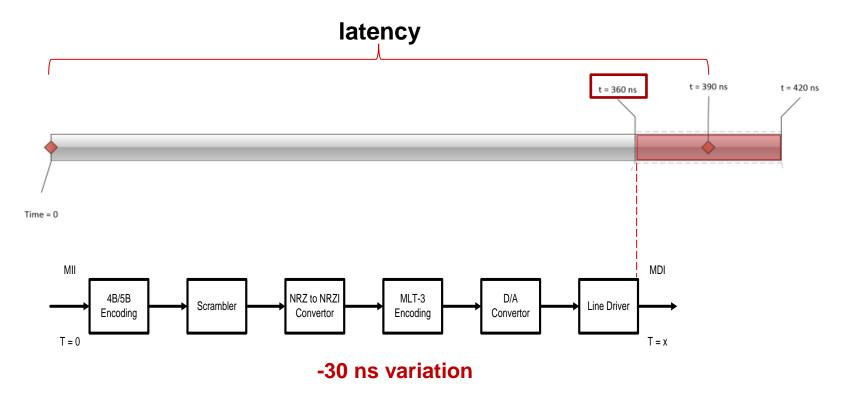


Determinism refers to the variance in this latency. PHYs are available with different timing characteristics. Choosing the right one can improve your system's efficiency & throughput.

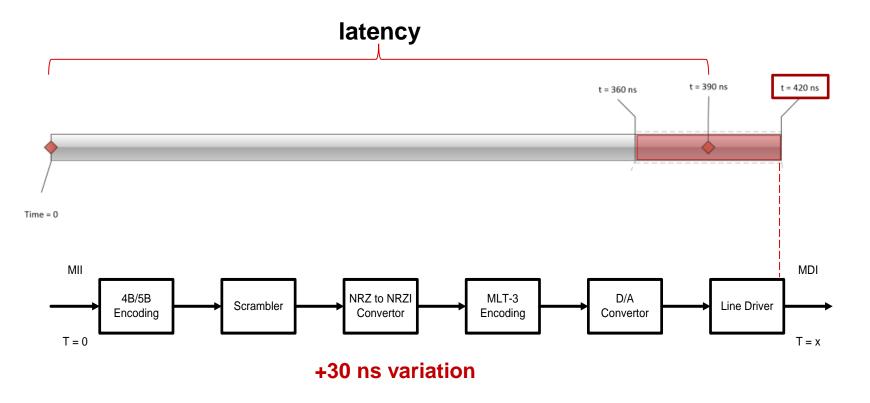




🔱 Texas Instruments

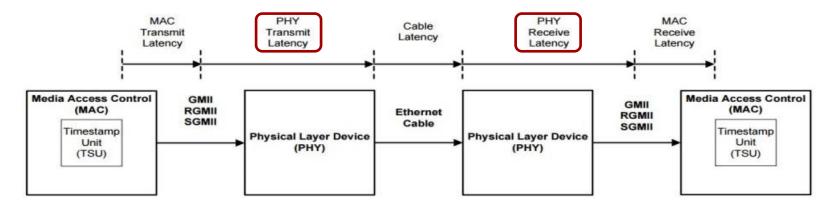








What is system latency?



Ethernet PHY latency occurs when a frame is being transmitted (TX) or received (RX). TX & RX times can be different. System latency includes all system delays.



Maximize operations on your production floor

Minimizing **latency** and its **variation** from cycle to cycle enables faster cycle times or the ability to add more nodes on a single bus, helping you to get the most from your system.



EFT/ESD mitigation

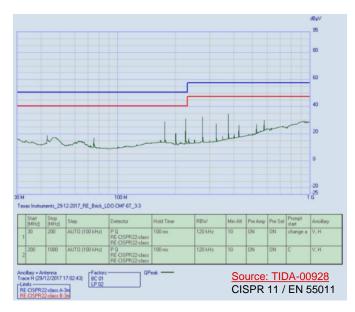
00

Why is EFT/ESD mitigation important?

Device robustness in harsh environments and low impact to surroundings helps both in **compliance testing** and **conformance** to desired operation.



Achieving compliance, conformance & robustness

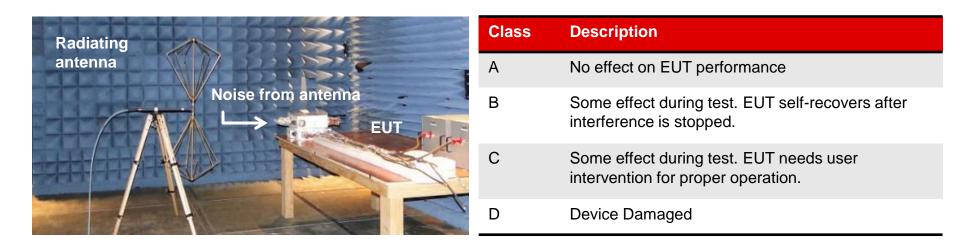


Hardened systems must first, do no harm (EMI)

- Electrical systems both generate, and are sensitive to, electromagnetic radiation
- The system must not exceed specific limits of radiation so as not to affect surrounding systems



Achieving compliance, conformance & robustness



Hardened systems must survive a harsh environment (ESD & EMC)

- Electrostatic discharge (ESD) is a sudden flow of electricity which can impair or destroy components
- Electrical systems both generate, and are sensitive to, electromagnetic radiation, the system must not be affected by external radiation (EMC)



Board optimization

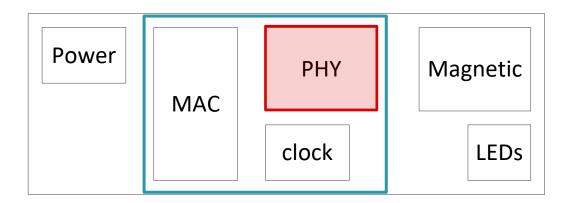
19

Why does board optimization matter?

Maximizing signal integrity with good design principles ensures no undesirable effects are introduced to the system degrading its performance.



Board zoning to maximize signal integrity



- High frequency components should be centrally located
- Differential signals should be routed before single-ended signals
- Keep high frequency paths close to destination and away from analog signals
- Lower frequency devices can be moved away from the higher frequency components



Get the most out of your system

- Maximize throughput by minimizing system latency and keeping the latency deterministic → faster production rate & lower cost per unit
- Ease development compliance testing by using components already designed & tested to industry standards
- Reduce maintenance costs with purpose-built, robust components on wellimplemented designs



What's next?



With **big data** and **industry 4.0**, industrial communications need to be able to take information through the network faster & farther.



Where is industrial Ethernet going?

Today

- Interoperable
- Cable reach 100 m
- Data rate 10/100 M or higher
- Robust & reliable
- Accurate
- Deterministic

Field Bus	Longest Reach	Highest Rate
PROFIBUS DP	9.6Kbps @ 1200m	12Mb/s @ 100m
CANopen	10Kbps @ 5000m	1Mb/s @ 20m
Modbus RTU	100Kbps @ 1200m	2Mb/s @ 50m
CC-Link	156Kbps @ 1.2km	10Mb/s @ 100m
HART	1200 baud @ 1524m (24AWG)	No enhanced rate
PROFIBUS PA	31.25Kbps @ 1900m	No enhanced rate
INTERBUS	500Kbps @ 400m	No enhanced rate



Where is industrial Ethernet going?

Today

- Interoperable
- Cable reach 100 m
- Data rate 10/100 M or higher
- Robust & reliable
- Accurate
- Deterministic

Field Bus	Longest Reach	Highest Rate
PROFIBUS DP	9.6Kbps @ 1200m	12Mb/s @ 100m
CANopen	10Kbps @ 5000m	1Mb/s @ 20m
Modbus RTU	100Kbps @ 1200m	2Mb/s @ 50m
CC-Link	156Kbps @ 1.2km	10Mb/s @ 100m
HART	1200 baud @ 1524m (24AWG)	No enhanced rate
PROFIBUS PA	31.25Kbps @ 1900m	No enhanced rate
INTERBUS	500Kbps @ 400m	No enhanced rate

Tomorrow

- Interoperable
- Cable reach 1000 m
- Data rate 10 Mbps
- Robust & reliable
- Accurate
- Deterministic



Faster and farther with a single protocol

Today

- Interoperable
- Cable reach 100 m
- Data rate 10/100 M or higher
- Robust & reliable
- Accurate
- Deterministic

Field Bus	Longest Reach	Highest Rate		
PROFIBUS DP	9.6Kbps @ 1200m	12Mb/s @ 100m		
CANopen	10Kbps @ 5000m	1Mb/s @ 20m		
Modbus RTU	100Kbps @ 1200m	2Mb/s @ 50m		
CC-Link	156Kbps @ 1.2km	10Mb/s @ 100m		
HART	1200 baud @ 1524m (24AWG)	No enhanced rate		
PROFIBUS PA	31.25Kbps @ 1900m	No enhanced rate		
INTERBUS	500Kbps @ 400m	No enhanced rate		
IEEE802.3cg	10Mb/s @ 200m (1V)	No opposed rate		
10BASE-T1L	10Mb/s @ 1000m (2.4V)	No enhanced rate		
IEEE 802.3bw	100Mb/a @ 50m	No enhanced rate		
100BASE-T1	100Mb/s @ 50m			
IEEE 802.3bp	1000Mb/a @ 15m	No enhanced rate		
1000BASE-T1	1000Mb/s @ 15m			

Tomorrow

- Interoperable
- Cable reach 1000 m
- Data rate 10 Mbps
- Robust & reliable
- Accurate
- Deterministic



Key types of Ethernet PHYs

	Standard ENET			Single twisted pair ENET			
Cable type	2+ twisted pairs / 4+ wires			1 twisted pair / 2 wires			
IEEE standard	802.3i	802.3u	802.3ab	IEEE802.3cg	IEEE802.3bw	IEEE802.3bp	
Description	10BASE-T	100BASE-TX	1000BASE-T	10BASE-T1L	100BASE-T1	1000BASE-T1	
Maximum bandwidth (Mbps)	10	100	1000	10	100	1000	
Standard cable reach (m/link)		100		1000	50	15	
Data Transfer	Full-duplex	Full-duplex	Full-duplex	Full-duplex	Full-duplex	Full-duplex	
Sample Applications	Harsh environments, diagnostics Firmware/Software Upgrades End of line programming Ethernet fieldbuses			Harsh environments Factory & process auto. Building auto.	Harsh environments Domain to domain connections ADAS/Infotainment Body Control Module		
			TX/RX- Interop. device texas Instituments				



Achieve real-time, deterministic industrial Ethernet



ti.com/product/DP83826E

